



EQUIPMENT DEVELOPMENT COMPANY, INC. 100 Thomas Johnson Drive Frederick MD 21702-4600 USA

100 Thomas Johnson Drive, Frederick, MD 21702-4600 USA Phone: 800-638-3326 or 301-663-1600 • Fax: 800-447-3326 or 301-663-1607 Website: www.edcoinc.com • E-mail: techsupport@edcoinc.com Printed in USA JWA ©2018

READ AND UNDERSTAND THE OPERATORS INSTRUCTION MANUAL THOROUGHLY BEFORE ATTEMPTING TO OPERATE THIS EQUIPMENT. Death or serious injury could occur if this machine is used improperly.

SAFETY MESSAGES

• Safety Instructions are proceeded by a graphic alert symbol of DANGER, WARNING, or CAUTION.



Indicates an imminent hazard which, if not avoided, will result in death or serious injury.

Indicates an imminent hazard which, if not



CAUTION

Indicates hazards which, if not avoided, could result in serious injury and or damage to the

avoided, can result in death or serious injury.

GASOLINE/PROPANE POWERED EQUIPMENT

equipment.



• Engine exhaust from this product contains chemicals known to the State of California to cause cancer, birth defects or other reproductive harm.



• Gasoline is extremely flammable and poisonous. It should only be dispensed in well ventilated areas, and with a cool engine.

 Small gasoline engines produce high concentrations of carbon monoxide (CO) example: a 5 HP 4 cycle engine operation in an enclosed 100,000 cu. ft. area with only one change of air per hour is capable of providing deadly concentrations of CO in less than fifteen minutes. Five changes of air in the same area will produce noxious fumes in less than 30 minutes. Gasoline or propane powered equipment should not be used in enclosed or partially enclosed areas. Symptoms of CO poisoning include, headache, nausea, weakness, dizziness, visual problems and loss of consciousness. If symptoms occur - get into fresh air and seek medical attention immediately.

ELECTRICAL POWERED EQUIPMENT



Extreme care must be taken when operating electric models with water present: Ensure power cord is properly grounded, is attached to a Ground-Fault-Interrupter (GFI) outlet, and is undamaged.

- Check all electrical cables be sure connections are tight and cable is continuous and in good condition. Be sure cable is correctly rated for both the operating current and voltage of this equipment.
- Improper connection of the equipment-grounding conductor can result in a risk of electric shock. Check with qualified electrician or service person if there is any doubt as to whether the outlet is properly grounded. Adhere to <u>all</u> local codes and ordinances.
- NOTE: In the event of a malfunction or breakdown, grounding provides a path of least resistance for the electric current to dissipate. The motor is equipped with a grounded plug and must be connected to an outlet that is properly installed and properly grounded. DO NOT modify the plug provided on the motor. If the plug does not fit the outlet have a qualified electrician install the proper receptacle.
- Switch motor OFF <u>before</u> disconnecting power.

- Do not disconnect power by pulling cord. To disconnect, grasp the plug, not the cord.
- Unplug power cord at the machine when not in use and before servicing.

GENERAL INSTRUCTIONS

- Equipment should only be operated by trained personnel in good physical condition and mental health (not fatigued). The operator and maintenance personnel must be physically able to handle the bulk weight and power of this equipment.
- This is a one person tool. Maintain a safe operating distance to other personnel. It is the <u>operators' responsibility</u> to keep other people (workers, pedestrians, bystanders, etc.) away during operation. Block off the work area in all directions with roping, safety netting, etc. for a safe distance. Failure to do so may result in others being injured by flying debris or exposing them to harmful dust and noise.
- This equipment is intended for commercial use only.
- For the operator's safety and the safety of others, always keep all guards in place during operation.
- · Never let equipment run unattended.



 Personal Protection Equipment and proper safety attire must be worn when operating this machinery. The operator must wear approved safety equipment appropriate for the job such as hard hat and safety shoes when conditions require. Hearing protection MUST be used (operational noise levels of this equipment may exceed 85db). Eye protection MUST be worn at all times.



Keep body parts and loose clothing away from moving parts. Failure to do so could result in dismemberment or death.

- · Do not modify the machine.
- Stop motor/engine when adjusting or servicing this equipment.



WARNING

Maintain a safe operating distance from flammable materials. Sparks from the cutting-action of this machine can ignite flammable materials or vapors.

DUST WARNING

Some dust created by power sanding, sawing, grinding, drilling, and other construction activities contains chemicals known to cause cancer, birth defects, or other reproductive harm. Some examples of these chemicals are:

- · Lead from lead-based paints, and
- Crystalline silica from bricks and concrete and other masonry products.

Your risk of exposure to these chemicals varies depending on how often you do this type of work. To reduce your risk: work in a well ventilated area, use a dust control system, such as an industrial-style vacuum, and wear approved personal safety equipment, such as a dust/particle respirator designed to filter out microscopic particles.

Printed in USA ©2018 JWA Page 2 EQUIPMENT DEVELOPMENT COMPANY, INC. 100 Thomas Johnson Drive, Frederick, MD 21702-4600 USA Phone: 800-638-3326 or 301-663-1600 • Fax: 800-447-3326 or 301-663-1607

Website: www.edcoinc.com · E-mail: techsupport@edcoinc.com



PARTS LIST MANUAL

VAC-300 300 CFM GASOLINE HEPA MAX VACUUM

TABLE OF CONTENTS	
Section	Page Number
Safety Messages and General Instructions How To Order Replacement Parts Illustration 1: Engine Deck Assembly Illustration 2: HEPA Max Filter Assembly Illustration 3: 2.6M Filter & Manual Shaker Assembly Illustration 4: Base Assembly Illustration 5: Dustpan Assembly Illustration 6: Dustpan Lever Assembly Illustration 7: 70mm Inlet Assembly Illustration 8: Hose and Connector Decal Sheet Notes This page was left blank intentionally Limited Equipment Warranty of Sale - Terms & Conditions STOPBefore Using This Product	3 4, 5 6, 7 10, 11 12 13 14 15 16 17 18 19

HOW TO ORDER REPLACEMENT PARTS

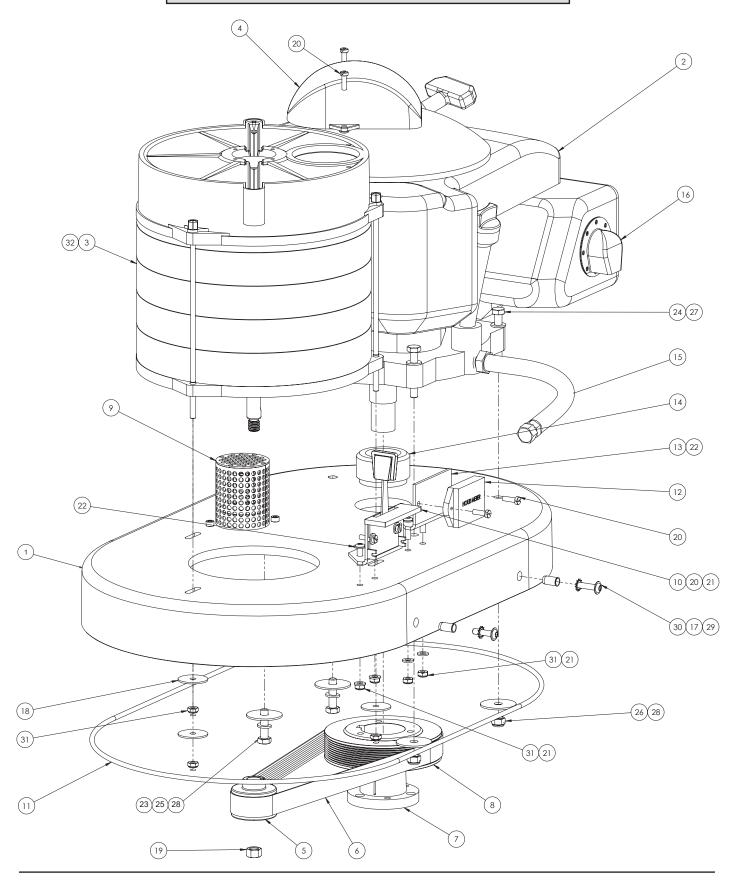
- □ To insure product safety and reliability, always use genuine EDCO replacement parts when making repairs to the equipment.
- When calling for parts, specify the MODEL and SERIAL number of the machine, which can be found on the NAME PLATE. Keep that information in the space provided. In addition to this information, give part number, description, and quantity as listed on the parts list to your parts representative.
- Please note: Due to improvements and changes in the equipment, the illustrations shown may be different than the actual machine.

FILL IN INFORMATION BELOW	
Date of Purchase	
Model #	
Serial #	
SKU #	



EQUIPMENT DEVELOPMENT COMPANY, INC. 100 Thomas Johnson Drive, Frederick, MD 21702-4600 USA Phone: 800-638-3326 or 301-663-1600 • Fax: 800-447-3326 or 301-663-1607 Website: www.edcoinc.com • E-mail: techsupport@edcoinc.com

ILLUSTRATION 1: ENGINE DECK ASSEMBLY



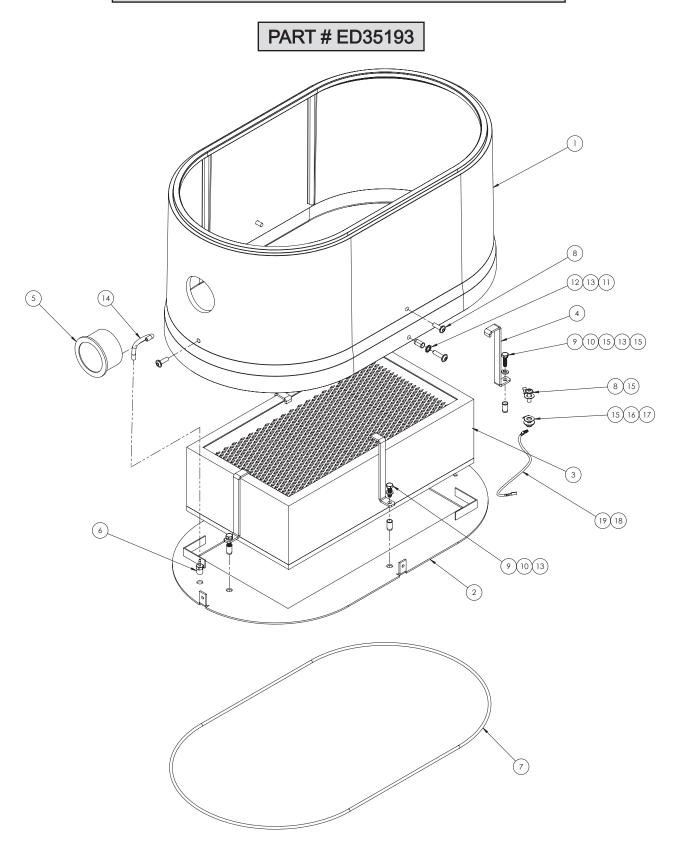
Printed in USA ©2018 JWA Page 4



	PARTS LISTING	- ILLUSTRATION 1: ENGINE DECK ASSEMBLY	
ITEM #	PART #	DESCRIPTION	QTY.
1	ED90228005	ENGINE DECK, GV10, DS1 BLACK	1
2	ED2501309	ENGINE, HONDA 10HP GASOLINE	1
3	ED22221	TURBINE, NTB 5S/12/48,4.0 KW	1
4	ED32856	EXHAUST DEFLECTOR, TURBINE	1
5	ED33057	PULLEY, 48MM, 10 GROOVE, POLY-V	1
6	ED35014	BELT, 330J, 10 GROOVE, POLY-V	1
7	ED330501	BUSHING, P1 X 1-INCH	1
8	ED33052US	SHEAVE, 125MM, 10 GROOVE, POLY V	1
9	ED1002201A3	PRESSURE RELIEF VALVE, PERFORATED COVER	1
10	ED2501309T	THROTTLE CABLE FOR GAS ENGINE	1
11	ED31376002	GASKET, NEOPRENE, .188", 5.4FT LG	1
12	ED2501309E	HOUR METER, DS1 GAS VAC	1
13	ED2501309J	INSTRUCTION BRACKET	2
14	ED2501309L	SPACER PVC, GAS VAC, 2-1/4"OD X 1-1/2"ID	1
15	ED2501309Z	DRAINZIT, 20MM CONNECTION, HONDA ENGINE	1
16	ED2501309D	ENGINE EXHAUST DEFLECTOR	1
17	ED25000	WASHER, EXT. STAR 1/4"	4
18	ED20031	WASHER, FENDER 1/4 X 1-1/4	3
19	ED32827	NUT, HEX, LH M12 X 1.75	1
20	ED328685	SCREW, SLOT, CH, M5 X 16	6
21	ED25067	WASHER, FLAT, M6, DIN 125, ZINC	6
22	ED34817	SCREW, SOC BH, ULS, M6 X 20	4
23	ED312084	BOLT, HEX 5/16-24 X 1-1/4	2
24	ED31211	BOLT, HEX, 5/16-18 X 2 ZINC	2
25	ED31206	WASHER, LOCK, 5/16", ZINC	2
26	ED31202	NUT, LOCK 5/16-18	2
27	ED25061	WASHER, FLAT, M8, DIN125, ZINC	2
28	ED20032	WASHER, FENDER, 5/16 x 1-1/2, ZINC	4
29	ED34817A	M6 BLIND PEM	4
30	ED3481701	SCREW, BH SOC, FLANGED, M6 X 25	4
31	ED34876	NUT, LOCK M6 ZINC	7
32	ED22120	PLUG, 8MM, BLACK	2

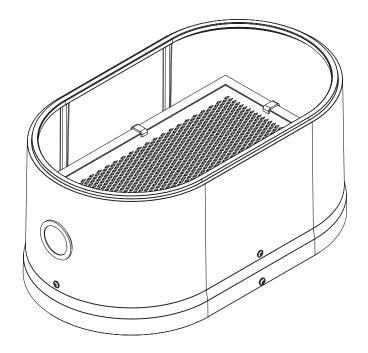


ILLUSTRATION 2: HEPA MAX FILTER ASSEMBLY



Printed in USA ©2018 JWA Page 6

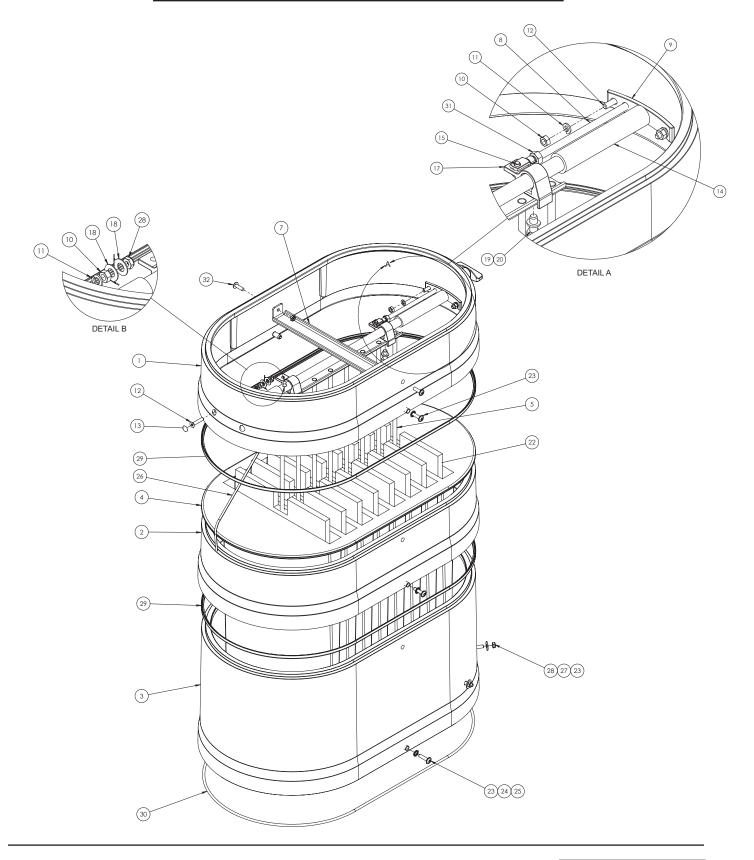




P	ARTS LISTING - I	LLUSTRATION 2: HEPA MAX FILTER ASSEMBLY	(
ITEM #	PART #	DESCRIPTION	QTY.
1	ED32835001	LRG. HOUSING SPACER, D1-WS, HEPA, BLACK	1
2	ED34947	HEPA ADAPTER PLATE, DS1	1
3	ED35211	HEPA FILTER 40 SQ FOOT, WS, DS1	1
4	ED34949	HEPA HOLD DOWN BRACKET, WS	4
5	ED25143	MINIHELIC, WITH MTG BRKT 10"WC	1
6	ED25149	HOSE BARB, 1/8 X 1/8, STRAIGHT	1
7	ED31376002	GASKET, NEOPRENE, .188", 5.4FT LG	1
8	ED34817	SCREW, SOC BH, ULS, M6 X 20	5
9	ED32903	BOLT, HEX, M6 X 20 ZINC	4
10	ED20039	WASHER, SPLIT LOCK, M6 DIN 7980	4
11	ED3481701	SCREW, BH SOC, FLANGED, M6 X 25	2
12	ED25000	WASHER, EXT. STAR 1/4"	2
13	ED34817A	M6 BLIND PEM	6
14	ED34800	HOSE, CLEAR, 1/8" INSTRUMENT	1FT
15	ED34998	GROUND CONNECTION, FOR BOLT	2
16	ED34819	WASHER, FENDER, M6	1
17	ED34876	NUT, LOCK M6 ZINC	1
18	ED31713	TERMINAL, 16/14 GA., PUSHON BLUE NYLON	2
19	ED34993	GROUND CABLE, 16 GAUGE, GREEN	8IN



ILLUSTRATION 3: 2.6M FILTER & MANUAL SHAKER ASSEMBLY



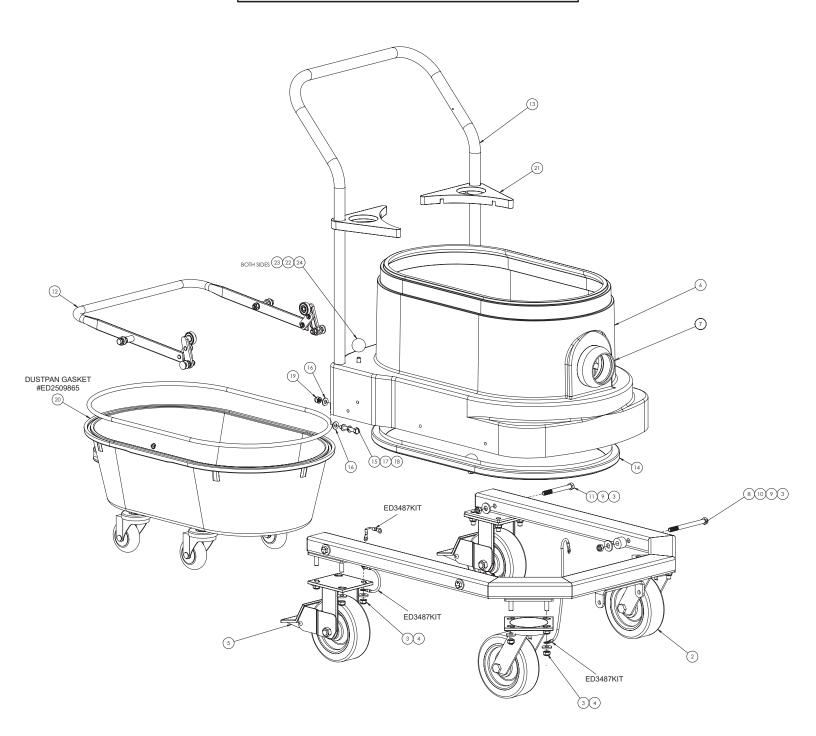
Printed in USA ©2018 JWA Page 8 EQUIPMENT DEVELOPMENT COMPANY, INC. 100 Thomas Johnson Drive, Frederick, MD 21702-4600 USA Phone: 800-638-3326 or 301-663-1600 • Fax: 800-447-3326 or 301-663-1607 Website: www.edcoinc.com • E-mail: techsupport@edcoinc.com

	2.6M	PARTS LISTING - ILLUSTRATION 3: FILTER & MANUAL SHAKER ASSEMBLY	
ITEM #	PART #	DESCRIPTION	QTY.
1	ED32834003	HOUSING SPACER, D1, SMALL, BLACK, NO HBAR BRKT HOLES	1
2	ED32834004	HOUSING SPACER, D1, PORT, SMALL, BLACK	1
3	ED32835002	HOUSING SPACER, D1, LRG, BLACK, HANDLE SUPPORT HOLES	1
4	ED30091	FILTER, 28 SQ/FT, 2.6M	1
5	ED34807	FILTER SHAKER INSERT, 2.6M	1
6	ED34804	SLIDE BAR, FILTER MANUAL SHAKER	1
7	ED30095	FILTER BAR SUPPORT, DS1/W2	1
8	ED22565	SHAKER BAR W/ SWIVEL HANDLE	1
9	ED34806	SHAKER ROD MOUNTING SUPPORT	2
10	ED20040	NUT, HEX M8-8, DIN 934, ZINC	4
11	ED20039	WASHER, SPLIT LOCK, M6 DIN 7980	4
12	ED34815	SCREW, SOC FH CAP M6 X 30	4
13	ED34871	PLASTIC PLUG 4.5/13	4
14	ED34805	HOSE, 3/4 ID CLEAR	2
15	ED34879	SPRING CLIP, 6 X 12, CLEVIS YOKE	1
16	ED25047	CLEVIS, DIN 71752G, STEEL	1
17	ED34802	SLIDE ASSEMBLY, W/ HOOK	2
18	ED34998	GROUND CONNECTION, FOR BOLT	2
19	ED20050	WASHER, SPLIT LOCK, M8	2
20	ED25038	BOLT, HEX, M8 X 20, DIN 933, ZINC	2
21	ED20045	NUT, SQUARE, M8, ZINC	2
22	ED30091F	FILTER INSERT, 2.6M	8
23	ED3481701	SCREW, BH SOC, FLANGED, M6 X 25	10
24	ED25000	WASHER, EXT. STAR 1/4"	6
25	ED34817A	M6 BLIND PEM	6
26	ED34869	GROUND, DEFLECTOR, 2.6 FILTER	1
27	ED34819	WASHER, FENDER, M6	4
28	ED34876	NUT, LOCK M6 ZINC	7
29	ED3137766	GASKET, NITRILE SPONGE FOR D1	2
30	ED31376002	GASKET, NEOPRENE, .188", 5.4FT LG	5.4FT
31	ED20044	NUT, HEX M8-8, DIN 934, ZINC	1
32	ED34817	SCREW, SOC BH, ULS, M6 X 20	2



E-VAC300-PL-0218

ILLUSTRATION 4: BASE ASSEMBLY



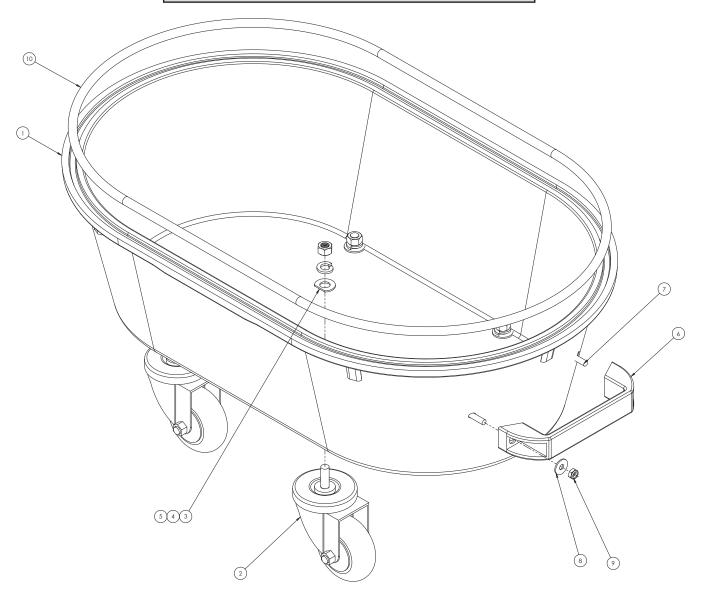
Printed in USA ©2018 JWA Page 10



	PARTS L	ISTING - ILLUSTRATION 4: BASE ASSEMBLY	
ITEM #	PART #	DESCRIPTION	QTY.
1	ED302120A	CASTER FRAME HD	1
2	ED30210C	CASTER, 6IN, SWIVEL, NO BRK, EX	2
3	ED37506	NUT, LOCK 3/8-16	20
4	ED31205	FLAT WASHER, 5/16", ZINC	16
5	ED30213C	CASTER 6" RIGID W/ BRAKE	2
6	ED32836004	LOWER HOUSING BASE, D1, BLK	1
7	ED30007A	INLET KIT, 70MM, ALUMINUM (REFER TO ILLUS. 7 FOR BREAKDOWN)	1
8	ED200515	HEX BOLT 3/8-16 X 4-1/2	2
9	ED37507	FLAT WASHER, 3/8"	8
10	ED2006601	SPACER	2
11	ED200512	HEX BOLT 3/8-16 X 3-1/2	2
12	ED20010A	DUST PAN LEVER ASSY., DS1 (REFER TO ILLUS. 6 FOR BREAKDOWN)	1
13	ED25080	PUSH HANDLE	1
14	ED20070	GASKET, DUST PAN/LOWER HOUSING	1
15	ED34810	HEX BOLT M8 X 50	2
16	ED200190	WASHER, M8 BLACK NYLON	5
17	ED20050	WASHER, SPLIT LOCK M8	2
18	ED25061	WASHER, FLAT, M8, DIN125, ZINC	2
19	ED32927	NUT, ACORN M8	2
20	ED32837002 ED2509865	D1 DUSTPAN ASM, EX CASTERS DUST PAN REPLACEMENT GASKET	1
		(REFER TO ILLUS. 5 FOR BREAKDOWN)	1
21	ED32039R	HANDLE SUPPORT, PLASTIC	2
22	ED25038	BOLT, HEX, M8 X 20, DIN 933, ZINC	2
23	ED25037	WASHER EXT STAR M8 ZINC	2
24	ED25060	KNOB, BLACK, 8MM	2
25	ED3487KIT	WIRE KIT, HD CASTER FRAME	1



ILLUSTRATION 5: DUSTPAN ASSEMBLY



ITEM #	PART #	DESCRIPTION	QTY.
1	ED3283701	DUST PAN, 35 LITER, BLACK	1
2	ED30199	CASTER, 3IN X 1.25IN, GREY, CONDUCTIVE	4
3	EDHW4076A02	WASHER 3/8" D-SHAPED	4
4	ED37501	WASHER, SPLIT LOCK, 3/8", ZINC	4
5	ED37502	HEX NUT, 3/8-16	4
6	ED21658-28	HANDLE, BLACK, 2X6MM, CUT AT A 28	1
7	ED21464	SCREW, SOC BH, FLNGD, M6 X 30	2
8	ED34819	WASHER, FENDER, M6	2
9	ED34876	NUT, LOCK M6 ZINC	2
10	ED2509865	DUST PAN REPLACEMENT GASKET	1

Printed in USA ©2018 JWA Page 12

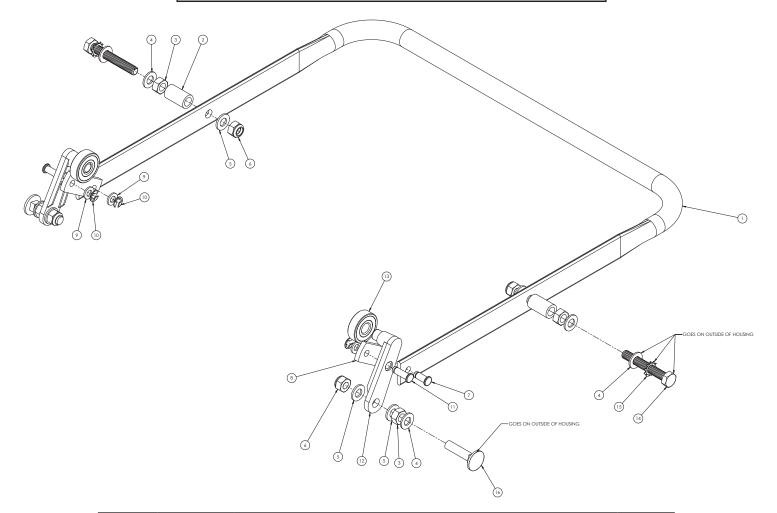
EQUIPMENT DEVELOPMENT COMPANY, INC. 100 Thomas Johnson Drive, Frederick, MD 21702-4600 USA



Phone: 800-638-3326 or 301-663-1600 • Fax: 800-447-3326 or 301-663-1607 Website: www.edcoinc.com · E-mail: techsupport@edcoinc.com

ILLUSTRATION 6: DUSTPAN LEVER ASSEMBLY

E-VAC300-PL-0218

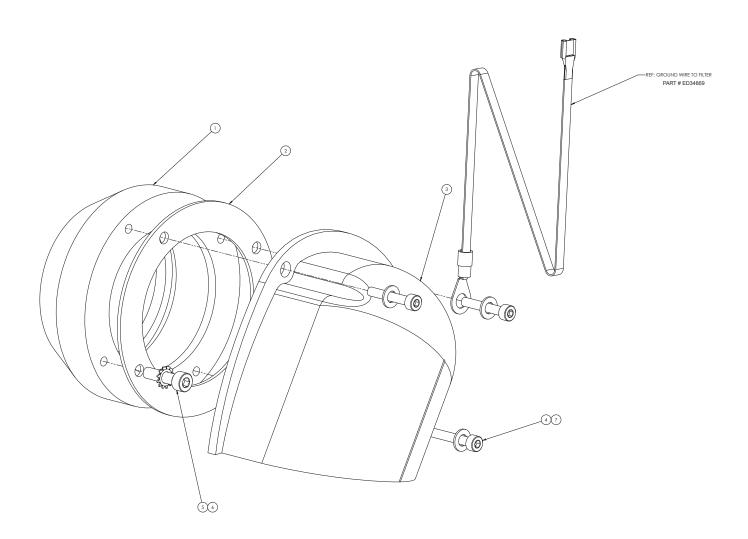


ITEM #	PART #	DESCRIPTION	QTY.
1	ED20010	FOOT LEVER, D1	1
2	ED34812	SPACER FOR FOOT LEVER	2
3	ED20044	NUT, HEX M8-8, DIN 934, ZINC	4
4	ED34882	WASHER, FLAT/THIN M8 ZINC	6
5	ED25061	WASHER, FLAT, M8, DIN125, ZINC	6
6	ED30029	NUT, LOCK, M8, ZINC	4
7	ED34921	PIN, D6X15MM	2
8	ED20027	FLAT STEEL PIVOT	2
9	ED25067	WASHER, FLAT, M6, DIN 125, ZINC	4
10	ED34923	C SPRING CLIP, ZINC	4
11	ED34922	PIN, D6 X 19MM	2
12	ED34852*	DUST PAN TENSION LEVER (*USE ED34852A FOR KIT)	2
13	ED34853*	DUST PAN LEVER BEARING (*USE ED34852A FOR KIT)	2
14	ED34811	BOLT, HEX M8 X 55, DIN 933, ZINC	2
15	ED25037	WASHER, EXT. STAR M8 ZINC	2
16	ED25053	BOLT, CARRAIGE M8 X 35	2



EQUIPMENT DEVELOPMENT COMPANY, INC. 100 Thomas Johnson Drive, Frederick, MD 21702-4600 USA Phone: 800-638-3326 or 301-663-1600 • Fax: 800-447-3326 or 301-663-1607 Website: www.edcoinc.com • E-mail: techsupport@edcoinc.com

ILLUSTRATION 7: 70mm INLET ASSEMBLY




ITEM #	PART #	DESCRIPTION	QTY.
1	ED30007	INLET, 70MM, ALUMINUM	1
2	ED34821	GASKET, 70MM INLET	1
3	ED32958	DEFLECTOR, 70MM., ALU., DS1/WS	1
4	ED328661	SCREW, SOC HD CAP M5 X 25 BLKOX	3
5	ED32863	SCREW, SOC HD CAP M5 X 20 BLKOX	1
6	ED32867	WASHER, EXT. STAR, M5, ZINC	1
7	ED328669	WASHER, FLAT, M5, SS	3

Printed in USA ©2018 JWA Page 14



ILLUSTRATION 8: HOSE AND CONNECTOR



ITEM #	PART #	DESCRIPTION	QTY.
1	ED701225	STANDARD HOSE, 3" X 25', CRUSH-PROOF W/ CUFFS	1
	ED7013B	REPLACEMENT 3" HOSE CUFF ONLY	2
	ED501425	*OPTIONAL HOSE, 2" X 25', CRUSH-PROOF (NOT SHOWN)	1
	ED5014B	REPLACEMENT 2" HOSE CUFF ONLY	2
2	ED7018-BL	STANDARD HOSE CONNECTOR 3"BL TO 3" HOSE	1
3	ED5220-BL	OPTIONAL HOSE CONNECTOR 2"BL TO 2" HOSE	1
4	ED30009-BL	OPTIONAL ADAPTER, 3" INLET TO 2" INLET	1
		*NOTE: OPTIONAL 2" HOSE REQUIRES ITEMS 3 AND 4.	



EQUIPMENT DEVELOPMENT COMPANY, INC. 100 Thomas Johnson Drive, Frederick, MD 21702-4600 USA Phone: 800-638-3326 or 301-663-1600 • Fax: 800-447-3326 or 301-663-1607 Website: www.edcoinc.com • E-mail: techsupport@edcoinc.com

DECAL SHEET



Printed in USA ©2018 JWA Page 16 EQUIPMENT DEVELOPMENT COMPANY, INC. 100 Thomas Johnson Drive, Frederick, MD 21702-4600 USA Phone: 800-638-3326 or 301-663-1600 • Fax: 800-447-3326 or 301-663-1607

Website: www.edcoinc.com · E-mail: techsupport@edcoinc.com



NOTES

Record here any repairs or changes made to the Equipment





EQUIPMENT DEVELOPMENT COMPANY, INC.

100 Thomas Johnson Drive, Frederick, MD 21702-4600 USA Phone: 800-638-3326 or 301-663-1600 • Fax: 800-447-3326 or 301-663-1607 Website: www.edcoinc.com • E-mail: techsupport@edcoinc.com

THIS PAGE WAS LEFT BLANK INTENTIONALLY

Printed in USA ©2018 JWA Page 18



LIMITED EQUIPMENT WARRANTY OF SALE - TERMS & CONDITIONS

Equipment Development Company, Inc. herein referred to as EDCO (Seller) warrants that each new unit manufactured by EDCO to be free from defects in material and workmanship in normal use and service for a period of (1) one year (except for the cutter drum assembly on all model concrete/asphalt planes, in which case the warranty period shall be 90 days) from date of shipment to the original retail or equipment rental center owner.

Accessories or equipment furnished and installed on the product by EDCO but manufactured by others, including, but not limited to engines, motors, electrical components, transmissions etc., shall carry the accessory manufacturers own warranty.

EDCO will, at its option, repair or replace, at the EDCO factory or at a point designated by EDCO, any part which shall appear to the satisfaction of EDCO inspection to have been defective in material or workmanship.

EDCO reserves the right to modify, alter and improve any part or parts without incurring any obligation to replace any part or parts previously sold without such modified, altered or improved part or parts.

This warranty is in lieu of and excludes all other warranties, expressed, implied, statutory, or otherwise created under applicable law including, but not limited to the warranty of merchantability and the warranty of fitness for a particular purpose in no event shall seller or the manufacturer of the product be liable for special, incidental, or consequential damages, including loss of profits, whether or not caused by or resulting from the negligence of seller and/or the manufacturer of the product unless specifically provided herein. In addition, this warranty shall not apply to any products or portions there of which have been subjected to abuse, misuse, improper installation, maintenance, or operation, electrical failure or abnormal conditions and to product which have been tampered with, altered, modified, repaired, reworked by anyone not approved by seller or used in any manner inconsistent with the provisions of the above or any instructions or specifications provided with or for the product.

FORCE MAJEURE

Seller's obligation hereunder are subject to, and Seller shall not be held responsible for, any delay or failure to make delivery of all or any part of the Product due to labor difficulties, fires, casualties, accidents, acts of the elements, acts of God, transportation difficulties, delays by a common carrier, inability to obtain Product, materials or components or qualified labor sufficient to timely perform part of or all of the obligations contained in these terms and conditions, governmental regulations or actions, strikes, damage to or destruction in whole or part of manufacturing plant, riots, terrorist attacks or incidents, civil commotions, warlike conditions, flood , tidal waves, typhoon, hurricane, earthquake, lightning, explosion or any other causes, contingencies or circumstances within or without the United States not subject to the Seller's control which prevent or hinder the manufacture or delivery of the Products or make the fulfillment of these terms and conditions impracticable. In the event of the occurrence of any of the foregoing, at the option of Seller, Seller shall be excused from the performance under these Terms and Conditions, or the performance of the Seller shall be correspondingly extended.

This document sets forth the terms and conditions pursuant to which the purchaser ("Purchaser") will purchase and Equipment Development Co.Inc. ("Seller") will sell the products, accessories, attachments (collectively the Products ") ordered by the Purchaser. These terms and conditions shall govern and apply to the sale of Seller's Products to Purchaser, regardless of any terms and conditions appearing on any purchase order or other forms submitted by Purchaser to Seller, or the inconsistency of any terms therein and herein.

1. PRICE

All prices set forth on any purchase order or other document are F.O.B. Sellers facility or distribution point, as may be determined by Seller (F.O.B.Point). All prices are exclusive of any and all taxes, including, but not limited to, excise, sales, use, property or transportation taxes related to the sale or use of the Products, now or hereafter imposed, together with all penalties and expenses. Purchaser shall be responsible for collecting and/or paying any and all such taxes, whether or not they are stated in any invoice for the Products. Unless otherwise specified herein, all prices are exclusive of inland transportation, freight, insurance and other costs and expenses relating to the shipment of the Products from the F.O.B. point to Purchaser's facility. Any prepayment by Seller of freight insurance and other costs shall be for the account of Purchaser and shall be repaid to Seller.

2. PAYMENT TERMS

Payment terms are as follows. 2% 10 days (to approved and qualified accounts). Net 30 days. This is a cash discount for invoices paid within 10 days after the invoice date, regardless of date of receipt of shipment. This is not a trade discount and will not be granted to accounts that do not adhere to stated terms.

*All past due accounts are subject to a late payment fee of 1.5% per month or a maximum allowed by law if different, along with the expenses incidental to collection including reasonable attorney's fees and costs.

*Seller reserves the right to hold shipments against past due accounts.

*Seller reserves the right to alter payment terms.

3. FREIGHT TERMS

All shipments will be made F.O.B. shipping point as designated in these Terms and Conditions, and title shall pass at the F.O.B. point. Delivery to the initial common carrier shall constitute delivery to the Purchaser. Any claims for loss or damage during shipment are to be filed with carrier by the Purchaser. Seller will not assume responsibility for the performance of the carrier.

Back orders will be shipped in the most practical fashion with charges consistent with our freight policy established with the original order. UPS, FED EX, MAIL or shipments by other couriers are subject to the same terms and conditions as outlined in paragraph #3"Freight Terms".

4. DELIVERY, DAMAGES, SHORTAGES

Seller shall use reasonable efforts to attempt to cause the Products to be delivered as provided for in these Terms & Conditions. Delivery to the initial common carrier shall constitute the delivery to the Purchaser. Sellers responsibility, in so far as transportation risks are concerned ceases upon the delivery of the Products in good condition to such carrier at the F.O.B. point and all the Products shall be shipped at the Purchaser's risk. Seller shall not be responsible or liable for any loss of income and/or profits, or incidental, special, consequential damages resulting from Seller's delayed performance in shipment and delivery.

5. RETURN OF DEFECTIVE PRODUCTS

Defective or failed material shall be held at the Purchaser's premises until authorization has been granted by Seller to return or dispose of Products. Products that are to be returned for final inspection must be returned Freight Prepaid in the most economical way. Credit will be issued for material found to be defective upon Seller's inspection based on prices at time of purchase.

6. PRODUCTS ORDERED IN ERROR

Products may be returned, provided that claim is made and Seller is notified within 7 days of receipt of Products, and the Products are in original buyer's possession not more than 30 days prior to return, subject to Seller's approval. If Products are accepted for return, they must be Freight Prepaid and buyer will be charged a minimum of 15% restocking charge, plus a charge back for outbound freight charges if the original order was shipped prepaid. Returns are not accepted for any Products that are specifically manufactured to meet the buyer's requirement of either specifications or quantity.

AGREEMENTS

These Terms and Conditions constitute the entire agreement between Seller and Purchaser as it relates to terms and conditions of sale, and supersedes any and all prior oral or written agreements, correspondence, quotations or understandings heretofore in force between the parties relating to the subject matter hereof. There are no agreements between Seller and Purchaser with respect to the Product herein except those specifically set forth in and made part of these terms and conditions. Any additional terms, conditions and/or prices are rejected by Seller.

These terms and conditions may be modified, cancelled or rescinded only by a written agreement of both parties executed by their duly authorized agents.

USE ONLY GENUINE EDCO PARTS & ACCESSORIES For your own safety, the safety of others and the life of your machine. Equipment Development Company, Inc.



BEFORE USING THIS PRODUCT

STOP

Have You Used EDCO's Online Customer Support??



Scan This QRC or Visit www.edcoinc.com/customer-support



READ: EDCO Owner's Manuals and Parts Listings share basic information and parts of each product. Download and print them whenever needed.



WATCH: EDCO Product Training Videos show how to use products, install tooling, and perform basic maintenance.



FIND: Somewhere on this product is an **EDCO QRC Training Decal**. Scanning this code provides owner's information, videos, and other training content anywhere/anytime on your mobile device.



JOIN: EDCOed.com is a free, 24-hour training space. Each certification track focuses on a specific EDCO product group. The information in these tracks help businesses be successful with those products.

CONCRETE KNOWLEDGE

EDCO is always updating online training / information so you always have the most recent content.

Also see Operator's Safety & Limited Warranty Manual

Equipment Development Co., Inc. • 800.638.3326 • techsupport@edcoinc.com

Printed in USA ©2018 JWA Page 20

EQUIPMENT DEVELOPMENT COMPANY, INC.

